## BR Biofilm-Reinigungsgerät

Gerätedokument Einbau, Betrieb und Wartung

### **BR Biofilm removing system**

Equipment Logbook
Assembly, operation and maintenance

# BR Système d'élimination du biofilm

Livret d'appareil Installation, fonctionnement et entretien

#### **BR Sistema eliminazione biofilm**

Verbale d'installazione Montaggio, funzionamento e manutenzione

# BIOFILM REINIGUNGSGERÄT









#### 1. BR Biofilm removing system

The METASYS BR biofilm removing device eliminates biofilm from the tubing system of the dental unit.

#### **Product features**

- Simple connection
- Easy to handle (pumps the cleaning solution automatically into the particular dental unit)
- Action time may range between half an hour up to max. 1 hour
- Only to be used in combination with METASYS GREEN&CLEAN BR
- Depending on the dental unit the usage of GREEN&CLEAN BR ranges from 500 ml up to 1000 ml (approx. equivalent to one bottle)
- Biologically degradable according to the EWG-guideline 84/449
- 230 volt operating voltage
- CE mark

#### 2. GREEN&CLEAN BR

4% solution on hydrogen peroxide basis for the removal of biofilm in dental units. In combination with the METASYS BR biofilm removing system, GREEN&CLEAN BR is recommended for the refurbishment of dental units as well as before the installation of a water decontamination system.

**Spectrum of efficacy:** For the removal of biofilm in dental units.

**Safety recommendation:** Avoid contact with skin and eyes. Keep away from children. Do not swallow!

The preparation is not dangerous in the sense of Directive 1999/45/EC. This mixture is classified as not hazardous according to Regulation (EC) 1272/2008 [GHS].

Composition: 4% hydrogen peroxide, water, colourant.

#### 3. Scope of delivery

BR Biofilm cleaning and removing kit Order no.: 40050501	Biofilm removing system + 1 x 1000 ml bottle of GREEN&CLEAN BR cleaning solution
GREEN&CLEAN BR	2 x 1000 ml bottles of GREEN&CLEAN
Order no.: 60040300	BR cleaning solution

## EN

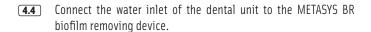
#### 4. Application

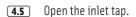
- **4.1** Remove all water consumers from the dental unit (to prevent clogging).

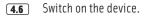
  Remove the black cap.
- **4.2** Connect the supplied GREEN&CLEAN BR bottle with the connection adapter.

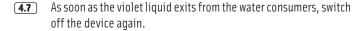


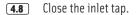












- **4.9** Disconnect the water inlet of the dental unit from the device. Remove the connection adapter from the GREEN&CLEAN BR bottle, and put the black cap and the sealing plug back on.
- **4.10** The exposure time lasts between 30 to max. 60 minutes, depending on the contamination of the dental unit.

  After completion of the exposure time, actuate all water consumers until clear water emerges.





















# **METASYS** ... makes the difference!



# Visit us at:











# **METASYS Medizintechnik GmbH**

Florianistraße 3, 6063 Rum bei Innsbruck, Austria www.metasys.com | info@metasys.com

**GERMANY** +49 8823 938 44 33 info@metasys.com

**FRANCE** +33 4 37 90 22 15 info@metasys.fr

ITALY +39 045 981 4477 desitalia@metasys.com